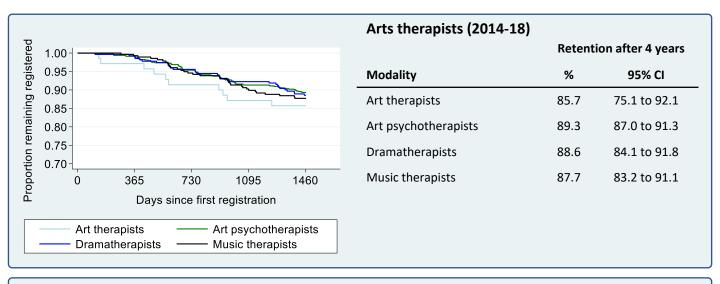
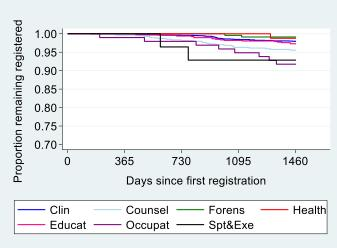


INTRODUCTION

These modality specific analyses are a supplement to the whole profession analyses and the main report, both of which should also be read to understand the methods and context of this work.

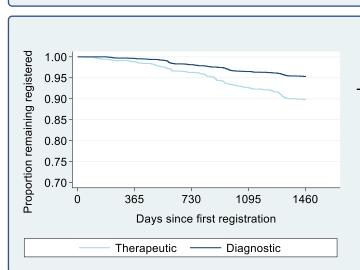
One specific point of note here is that registrants holding multiple modalities will be counted multiple times, once in each of their modalities. In the whole profession analyses all registrants are only counted once within any given profession.





Fractitioner Fsychologists (2013-2017)		
Retention after 4 years		
%	95% CI	
97.9	97.3 to 98.4	
95.6	93.5 to 97.0	
99.1	97.7 to 99.7	
98.8	91.7 to 99.8	
97.3	95.7 to 98.3	
91.8	84.2 to 95.8	
92.9	74.4 to 98.2	
	97.9 95.6 99.1 98.8 97.3 91.8	

Practitioner Psychologists (2013-2017)



	Retention after 4 years	
Modality	%	95% CI
Therapeutic radiographers	89.8	88.0 to 91.4
Diagnostic radiographers	95.3	94.7 to 95.9

Radiographers (2013-2017)